DataSoft Systems Bangladesh Limited

e-KYC USER MANUAL Version 1.0.0

Revision History:

Version No.	Date of Release	Prepared By	Reviewed By	List of changes from Previous Version
1.0.0	10/09/2022	Md. Mahadi Hasan	Emroz Mohammad Soheb	Initial Document

Modules of the Software:

• Web Portal

Objective of the Document

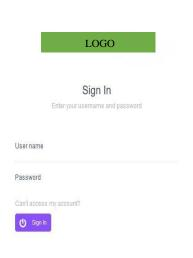
The e-KYC is a combination of paperless customer onboarding, promptly identifying and verifying customer identity, maintaining KYC profile in a digital form, and determining customer risk grading through digital means. By Going through this documentation, the user will clearly understand the whole process step by step.

Reference:

Solution URL: ekyc.bankname.com

Web Portal

1. User click on "Web Portal" on the login page then the following screen will appear:

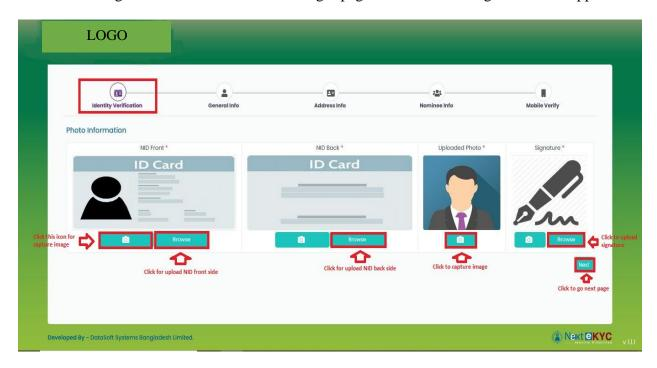








2. After clicking on the "Web Portal" on the login page then the following screen will appear:



3. After inserting all required data on the "Identity Verification" tab, when the user will click on the "Next" button, the following screen will appear:

Identity Verification	General Info	Address Info	Nominee Info	Mobile Ve	rify
Customer Information					
Full Name *		Father's Name *			
Mother's Name *		Spouse Name			
NID*	Q-1000007507-	DOB *	Dec	c 31, 1986	
Gender *	Select an Option	Religion *	Sele	ect an Option	~
Account Information					
Type *	Select an Option	Franch Name *	Sele	ect an Option	v
Account Type *	Select an Option	Source of Fund *	Sele	ect an Option	~
Occupation *	Select an Option	Monthly Transaction	Sele	ect an Option	~
Internet Banking	○ Yes No			12	
			Click to g	go previous tab 🖒 📭	revious
					Click to go

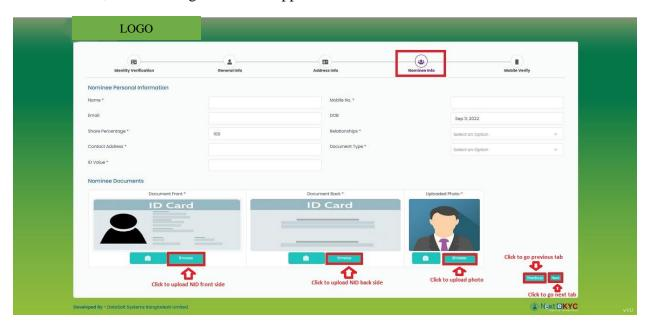
DataSoft® Systems Bangladesh Limited



4. After inserting all required data on the "General Info" tab, when the user will click on the "Next" button, the following screen will appear:

Nominee Info Mobile Verify Select an Option Select an Option
select an Option
select an Option
Select an Option
Select an Option
Select an Option
Select an Option

5. After inserting all required data on the "Address Info" tab, when the user will click on the "Next" button, the following screen will appear:



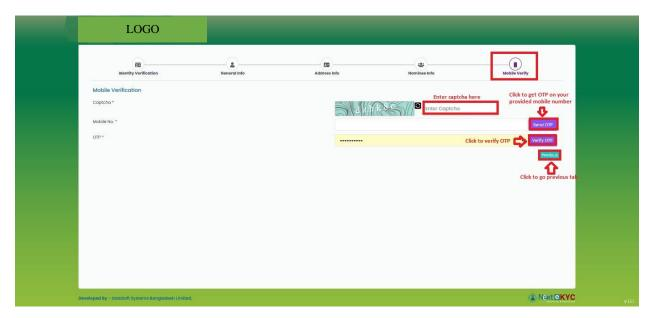
DataSoft® Systems Bangladesh Limited



Software Developer & Consultant

Rupayan Shelford (20th Floor), 23/6, Mirpur Road, Shyamoli, Dhaka-1207, Bangladesh. Phone: +880-2-9110136, +880-2-9110169 Fax: +880-2-9114747 E-mail: info@datasoft-bd.com URL: www.datasoft-bd.com

6. After inserting all required data on the "Nominee Info" tab, when the user will click on the "Next" button, the following screen will appear:



After OTP verification user will get submit button and after clicking submit button user will see a successful message.

